

# nland commerce center

#### Planned Spec & BTS Opportunities Available

Robinson & Woods Chapel Rd Duncan, SC

# 1.1M SF Class A Industrial Park Greenville | Spartanburg, SC

Perry Major, SIOR 864.567.7739 perry.major@jll.com Chad Stepp 843.641.8536 chad.stepp@jll.com



# **Park Specifications**

#### 3 Building Park Layout





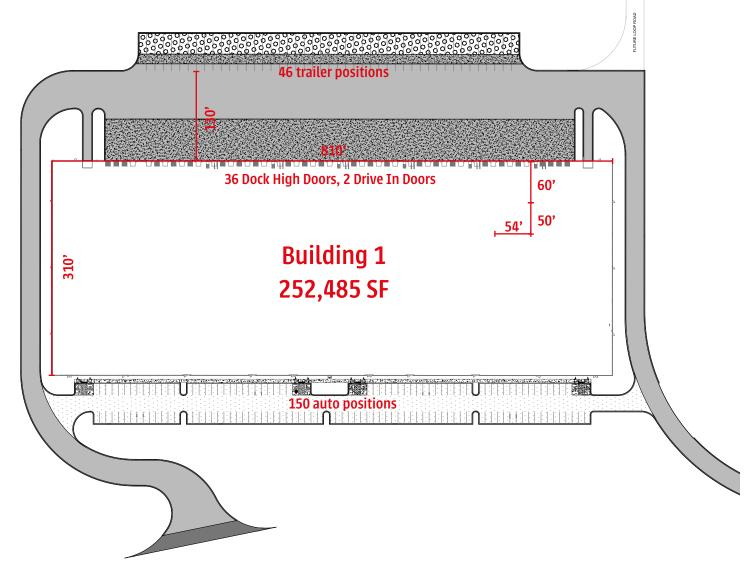
BUILDING 1	
TOTAL SF	252,485 SF
LOADING	Rear

BUILDING 2	
TOTAL SF	336,486 SF
LOADING	Rear

BUILDING 3	
TOTAL SF	482,220 SF
LOADING	Cross

### **Building 1 Specifications**

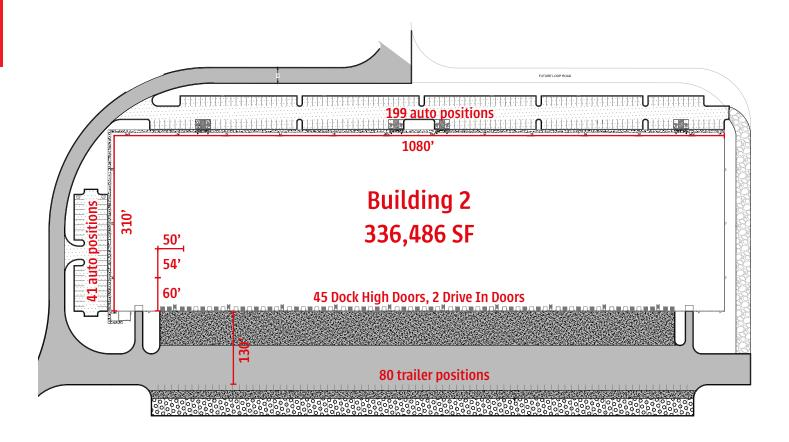




Total SF	252,485 SF
Office SF	To suit
Loading	36 (9'x10') DH, 2 DI
Parking	150 auto positions, 46 trailer positions
Clear Height	32'
Sprinkler	ESFR
Slab	7" concrete
Column Spacing	54' x 50' with 60' speed bays

## **Building 2 Specifications**

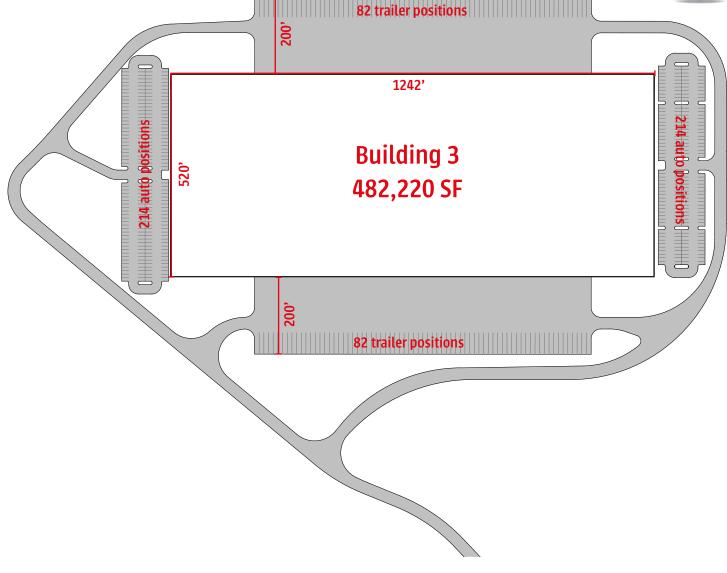




Total SF	336,486 SF
Office SF	To suit
Loading	45 (9'x10') DH, 2 DI
Parking	240 auto positions, 80 trailer positions
Clear Height	32'
Sprinkler	ESFR
Slab	7" concrete
Column Spacing	54' x 50' with 60' speed bays

#### **Building 3 Specifications**





Total SF	482,220 SF
Office SF	To suit
Loading	To suit
Parking	428 auto positions, 164 trailer positions
Clear Height	40'
Sprinkler	ESFR
Slab	7" concrete
Column Spacing	54' x 50' with 60' speed bays

#### **Interstate Access**





- > Excellent access to I-85
- > Convenient access to the Upstate Airport; GSP (Greenville-Spartanburg)
- > Located near numerous amenities

Close proximity to Inland Port - the industrial hub of GVL-SPT



Meets BMW's "Just-in-time, just-in-sequence" requiremen



#### **Park Location**



